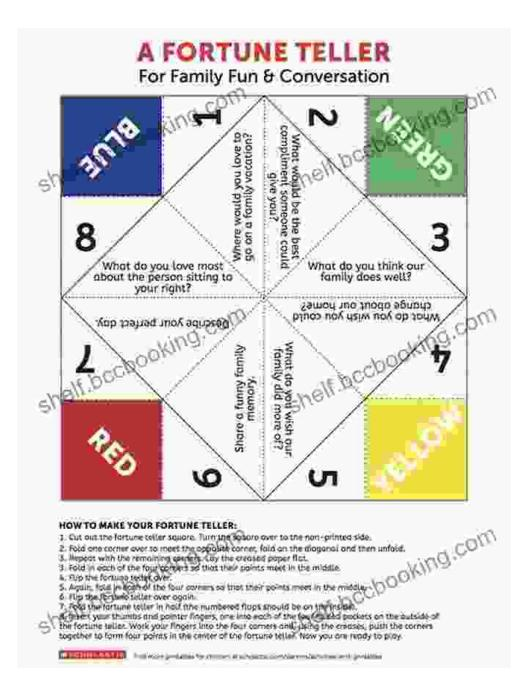

Unleash the Magic: Paper Fortune Tellers Unveil the Wonder Within Your Child



In a world where it's easy to get caught up in the hustle and bustle of daily life, it's more important than ever to find ways to connect with our loved ones. For parents and caregivers, finding meaningful ways to express love and appreciation for their children is paramount. As they grow and develop, children need reassurance, validation, and positive reinforcement to thrive.



Predict Happiness : How to Use Paper Fortune Tellers To Tell Your Kids They're Wonderful - No Matter What! (Playing with Kids Series) by Jean Christie Ashmore

🚖 🚖 🚖 🊖 💈 5 out of 5		
Language	: English	
File size	: 16512 KB	
Text-to-Speech	: Enabled	
Screen Reader	: Supported	
Enhanced typesetting : Enabled		
Word Wise	: Enabled	
Print length	: 164 pages	
Lending	: Enabled	



One delightful way to accomplish this is through the forgotten art of paper fortune tellers. These seemingly simple toys offer an engaging and interactive platform for fostering positive communication between adults and children. With a few folds and a sprinkle of encouraging messages, paper fortune tellers become magical tools that unlock a world of selfdiscovery and emotional connection.

The Power of Positive Words

Words have immense power, especially in shaping the minds of young children. The messages we convey to them, whether spoken or unspoken, have a profound impact on their self-esteem, confidence, and overall wellbeing. As parents, we want to equip our children with a strong inner voice that whispers words of encouragement and validation throughout their lives.

Paper fortune tellers provide an accessible and playful way to deliver positive messages to your child. By carefully selecting words that resonate with their unique qualities and aspirations, you can create a personalized experience that fosters a sense of self-worth and belonging.

Here are a few examples of positive affirmations that can be used in paper fortune tellers:

- I believe in you.
- You are capable of anything you set your mind to.
- Your kindness makes the world a better place.
- You are special and loved just the way you are.
- Never give up on your dreams.

By incorporating positive affirmations into paper fortune tellers, you not only entertain your child but also plant seeds of confidence and resilience that will blossom over time.

Unveiling the Wonder Within

Paper fortune tellers are not merely toys; they are vessels for expressing love, encouragement, and the unwavering belief in a child's potential. Through the interactive nature of folding, flipping, and reading the hidden messages, children engage with positive affirmations in a playful and memorable way. As they unfold each layer of the fortune teller, they are greeted with a new message of support and encouragement. This repetitive exposure to positive affirmation helps reinforce desired behaviors, attitudes, and beliefs. Over time, these positive messages become internalized and shape the child's self-perception in a positive way.

In addition to boosting self-esteem, paper fortune tellers can also foster creativity, imagination, and problem-solving skills. As children fold the paper and manipulate the fortune teller, they develop fine motor skills and spatial awareness. They also learn to follow instructions and solve simple puzzles.

Creating Your Own Paper Fortune Tellers

Creating your own paper fortune tellers is a simple and enjoyable activity that can be shared with children of all ages. With a few sheets of paper, scissors, and pens or markers, you can create personalized fortune tellers that will bring joy and encouragement to your child.

To make a basic paper fortune teller, follow these steps:

- 1. Cut a square piece of paper (6 inches by 6 inches is a good size).
- 2. Fold the paper in half diagonally to create an X shape.
- 3. Unfold the paper and fold each corner to the center point.
- 4. Flip the paper over and repeat step 3.
- 5. Fold the paper in half from top to bottom and then from side to side to create a smaller square.
- 6. Open the flaps and write encouraging messages on each side of the paper.


Once you have created your paper fortune teller, show your child how to fold and unfold it to reveal the hidden messages. Encourage them to interact with the fortune teller and read the messages out loud. As they play with the fortune teller, they will absorb the positive affirmations and develop a stronger sense of self.

Nurturing Young Hearts

Paper fortune tellers are a simple yet powerful tool for nurturing young hearts. By filling them with positive affirmations, you can help your child build a strong foundation of self-esteem, confidence, and resilience. As they navigate the challenges and joys of childhood, they will always have a reminder of your love, support, and unwavering belief in them.

So, take some time to create a paper fortune teller for your child. Fill it with words of encouragement and love, and watch as it becomes a cherished object that brings joy and inspiration for years to come.


Together, let's use the magic of paper fortune tellers to unlock the wonder within our children and help them shine brightly.



Predict Happiness : How to Use Paper Fortune Tellers To Tell Your Kids They're Wonderful - No Matter What! (Playing with Kids Series) by Jean Christie Ashmore


🜟 🚖 🚖 🌟 🛔 5 ou	t	of 5
Language	;	English
File size	;	16512 KB
Text-to-Speech	;	Enabled
Screen Reader	;	Supported
Enhanced typesetting	;	Enabled
Word Wise	;	Enabled
Print length	;	164 pages
Lending	;	Enabled





How Companies Win the Mergers and Acquisitions Game: Unlocking the Secrets to Extraordinary Outcomes

In today's dynamic and ever-evolving business landscape, mergers and acquisitions (M&A) have become increasingly strategic for companies...



Mastering The Delicate Balance Between Power And Peace

In today's ever-evolving world, the interplay between power and peace has become increasingly complex and crucial. From personal relationships to global politics, striking the...