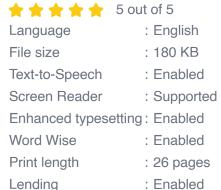
## Money to Burn: An Amazing Money Magic Trick



#### **MONEY TO BURN - Amazing Money Magic Trick**

by Johnnie Gentle





Are you ready to witness the impossible? Prepare to be amazed by the Money to Burn magic trick, where money seems to defy logic and transform before your very eyes.

In this comprehensive guide, we'll unravel the secrets behind this captivating illusion. With step-by-step instructions and detailed illustrations, you'll learn how to make money appear, disappear, and change its form in a way that will leave your audience spellbound.

#### **Materials You'll Need**

- A new \$1 bill
- A lighter or match

A pair of tweezers

#### **Step-by-Step Instructions**

#### **Step 1: The Setup**

Take the \$1 bill and fold it in half lengthwise (hot dog style).

Fold it in half again, this time widthwise (hamburger style).

Unfold the bill and notice the crease that runs diagonally across it.

#### **Step 2: The Burn**

Carefully hold the bill vertically with one hand and bring a lighter or match near the lower left-hand corner.

Gently ignite the corner of the bill and allow the flames to burn for a few seconds.

#### Step 3: The Flick

Quickly extinguish the flames by blowing or flicking them away.

Use the tweezers to carefully remove the burnt corner of the bill.

#### **Step 4: The Reveal**

Unfold the bill and display it to your audience.

The burned corner has magically transformed into a smaller, nonsequential piece of paper with a burnt edge.

#### **Step 5: The Transformation**

Hold the smaller piece of paper in one hand and crumple it up into a ball.

Slowly open your hand and reveal that the crumpled ball has transformed back into a full-size \$1 bill!

#### The Secret Behind the Illusion

The secret to the Money to Burn magic trick lies in the careful cutting and folding of the bill.

When the bill is burned, only the small triangular section at the bottom corner is actually destroyed. The rest of the bill remains intact.

By folding the bill precisely along the diagonal crease, the burned corner can be easily removed and replaced with a pre-cut piece of non-sequential paper.

The crumpled ball of paper that is transformed back into a bill is simply a duplicate bill that has been hidden in your hand.

#### **Tips for Success**

- Practice the trick several times before performing it for an audience.
- Use a new bill for the best results.
- Be confident and engage with your audience.
- Don't be afraid to experiment with different variations of the trick.

Congratulations! You have now mastered the Money to Burn magic trick.

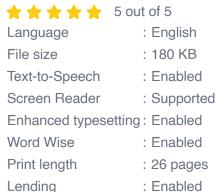
This amazing illusion will captivate your audience and leave them wondering how you did it.

Remember, practice makes perfect. With time and effort, you can become a true master of magic.

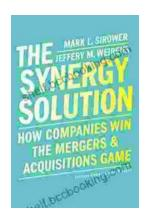


#### **MONEY TO BURN - Amazing Money Magic Trick**

by Johnnie Gentle







# How Companies Win the Mergers and Acquisitions Game: Unlocking the Secrets to Extraordinary Outcomes

In today's dynamic and ever-evolving business landscape, mergers and acquisitions (M&A) have become increasingly strategic for companies...



### **Mastering The Delicate Balance Between Power And Peace**

In today's ever-evolving world, the interplay between power and peace has become increasingly complex and crucial. From personal relationships to global politics, striking the...